

Reporting a Change In Unemployment Benefits



How to Report a Change In Unemployment Benefits

Sign-In

Sign into your Washington Healthplanfinder account.



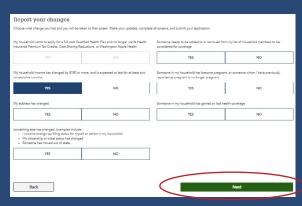
2 Select Report a Change

Select **Report a Change** link in Application Menu on Account Home dashboard.



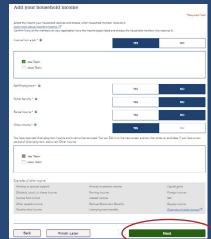
Answer the Following Question

Select **Yes** to the question "My household income has changed by \$150 or more, and is expected to last for at least two consecutive months." Click **Next** button.



Review Household Members

On the "Add your household income" page review income indicated for all household members is correct and click **Next** button.



Unemployment Benefits

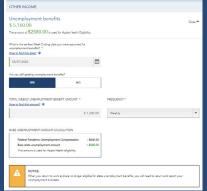
Navigate to household members with Unemployment income and click **Edit** link.



Update Benefits Details

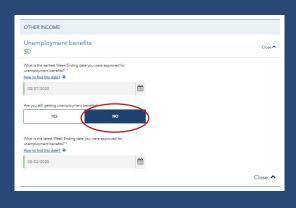
Update unemployment benefits according to the details needed on screen.

- a. Earliest Week Ending date
- b. Yes/No for still receiving unemployment
- c. Total weekly amount
- d. Enter frequency (weekly for Washingtonians)



No Longer Receiving Unemployment

If you need to report that you are no longer receiving unemployment, then select **No** to "Are you still getting unemployment benefits?" and enter the latest "week ending" date.



8 eSignature

Once edits are made continue through application to eSignature and click **Submit My Application** for updated eligibility results.

wahealthplanfinder.org

1-855-WAFINDER

1-855-923-4633

