

Reporting a Change In Unemployment Benefits

How to Report a Change In Unemployment Benefits

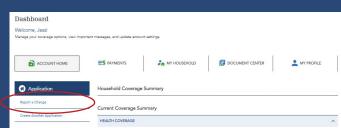


Sign into your Washington *Healthplanfinder* account.



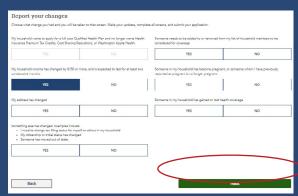
Select Report a Change

Select **Report a Change**ink in Application Menu on Account Home dashboard.



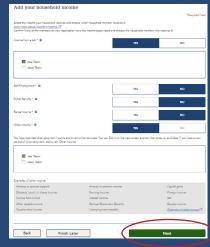
Answer the **Following Question**

Select **Yes** to the question "My household income has changed by \$150 or more, and is expected to last for at least two consecutive months." Click **Next**button.



Review Household Memhers

On the "Add your household income" page review income indicated for all household members is correct and click Nextbutton.



Unemployment Benefits

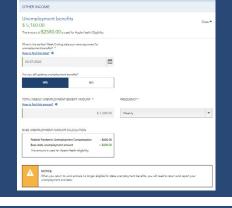
Navigate to household members with Unemployment income and click **Edit** link.



Update Benefits Details

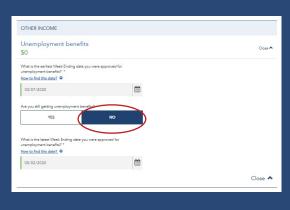
Update unemployment benefits according to the details needed on screen.

- a. Earliest Week Ending date
- b. Yes/No for still receiving unemployment
- c. Total weekly amount
- d. Enter frequency (weekly for Washingtonians)



No Longer Receiving Unemployment

If you need to report that you are no longer receiving unemployment, then select No to "Are you still getting unemployment benefits?"and enter the latest "week ending" date.



eSignature

Once edits are made continue through application to eSignature and click **Submit My Application** for updated eligibility results.

wahealthplanfinder.org

1-855-WAFINDER

1-855-923-4633

